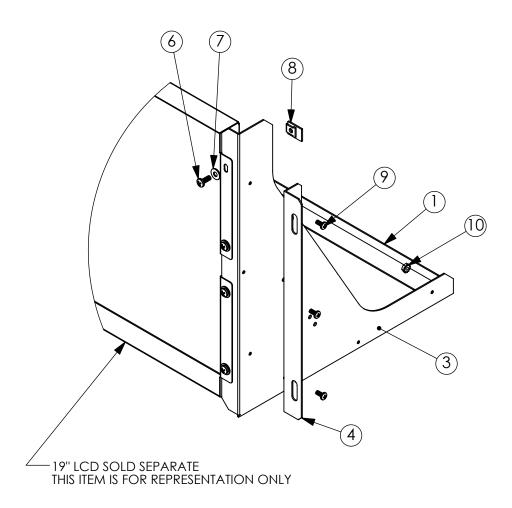
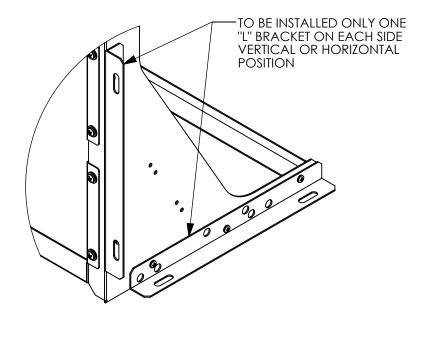
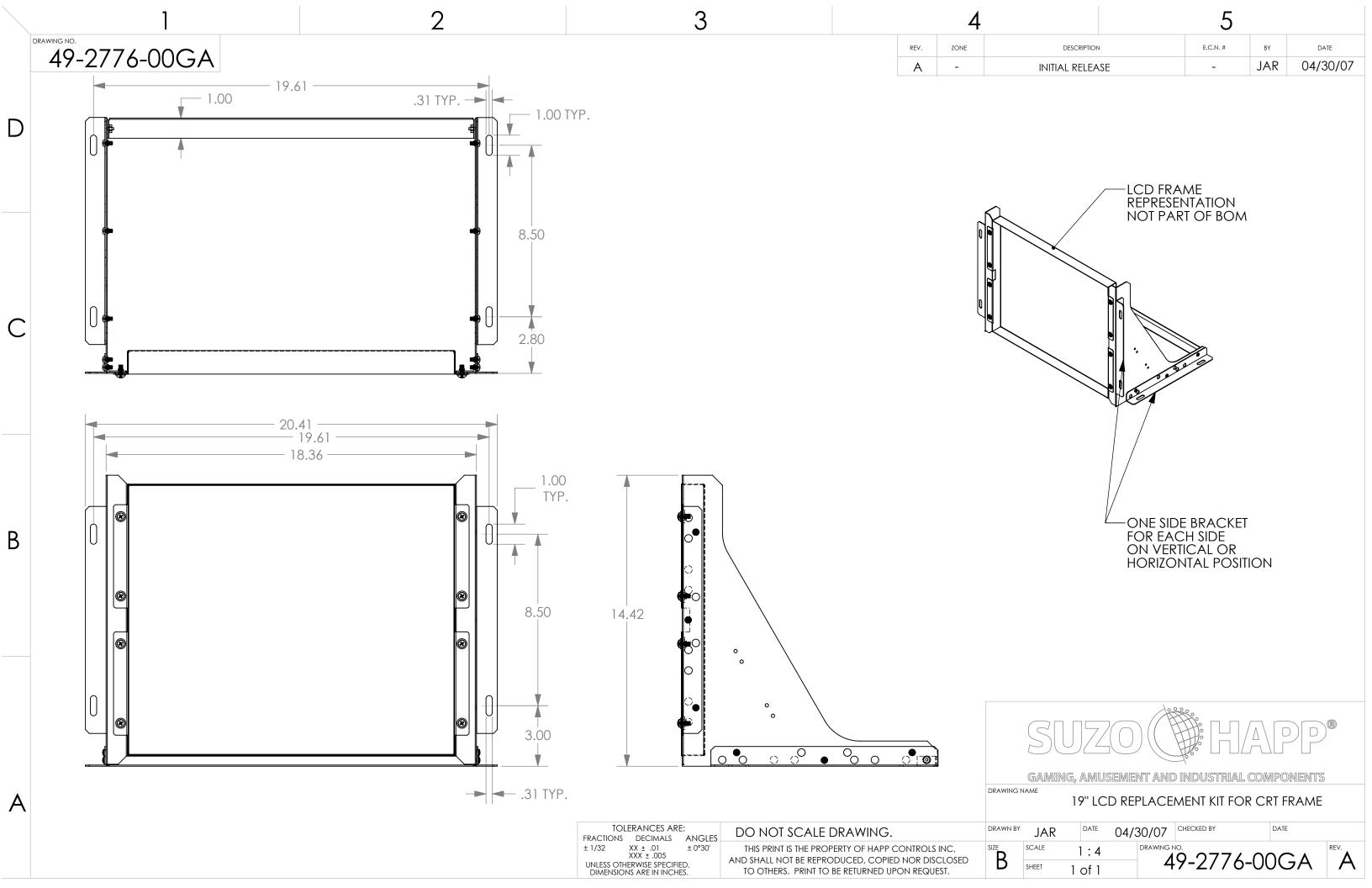
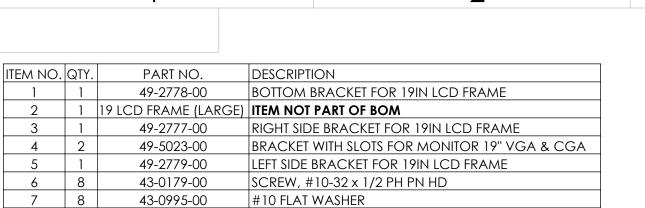
			,
ITEM NO.	QTY.	PART NO.	DESCRIPTION
1	1	49-2778-00	BOTTOM BRACKET FOR 19IN LCD FRAME
3	1	49-2777-00	RIGHT SIDE BRACKET FOR 19IN LCD FRAME
4	2	49-5023-00	BRACKET WITH SLOTS FOR MONITOR 19" VGA & CGA
5	1	49-2779-00	LEFT SIDE BRACKET FOR 19IN LCD FRAME
6	8	43-0179-00	SCREW, #10-32 x 1/2 PH PN HD
7	8	43-0995-00	#10 FLAT WASHER
8	8	49-2759-00	CLAMP FOR LCD FRAME
9	6	43-1319-00	SCREW 8-32 X 3/8 PPHMS ZINC
10	2	42-0082 00	NUT, KEPS 8-32





INS-0160 INSTRUCTION SHEET FOR 49-2776-00 19" LCD REPLACEMENT KIT FOR CRT FRAME





CLAMP FOR LCD FRAME

NUT, KEPS 8-32

SCREW 8-32 X 3/8 PPHMS ZINC

2

8

8 8

6

2

10

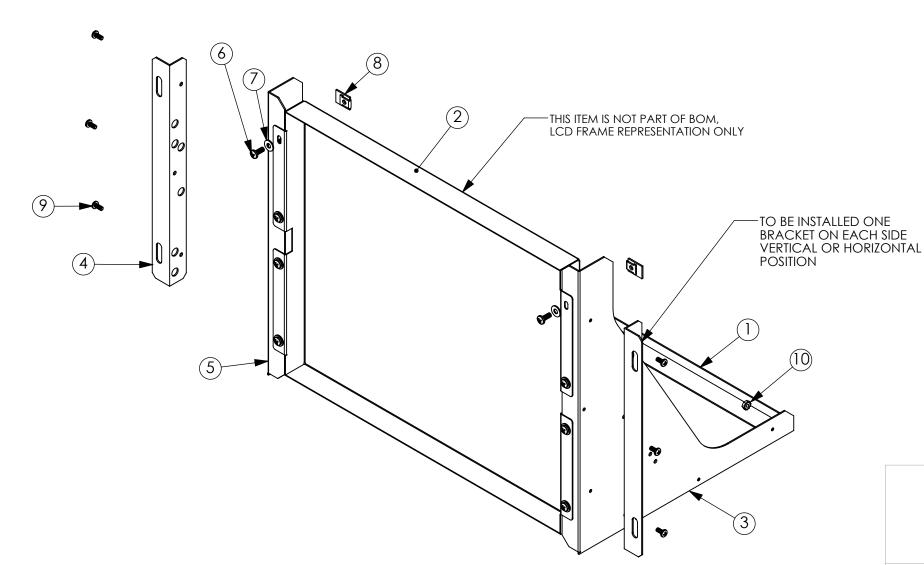
В

49-2759-00

43-1319-00

42-0082 00

REV.	ZONE		E.C.N. #	BY	DATE
Α	_	INITIAL RELEASE	-	JAR	04/30/07
В	_	ADDED INS-160	25071	JAR	08/27/07
					· ·



GAMING, AMUSEMENT AND INDUSTRIAL COMPONENTS

19" LCD REPLACEMENT KIT FOR CRT FRAME

NOTE: INS-160 INSTRUCTION SHEET FOR 49-2776-00, ITEM NOT SHOWN

± 1,
LIK

Ţ	OLERANCES AR	E:
	DECIMALS	ANGLES
± 1/32	XX ± .01 XXX + .005	± 0°30'
	OTHERWISE SPECIFI IONS ARE IN INCH	

DO NOT SCALE DRAWING. AND

THIS PRINT IS THE PROPERTY OF HAPP CONTROLS INC.
O SHALL NOT BE REPRODUCED, COPIED NOR DISCLOSED
TO OTHERS. PRINT TO BE RETURNED UPON REQUEST.

510 1111 51	JAR	57112
SIZE	SCALE	1:4
D	SHEET	1 of 1

04/30/07